


Sensory Map

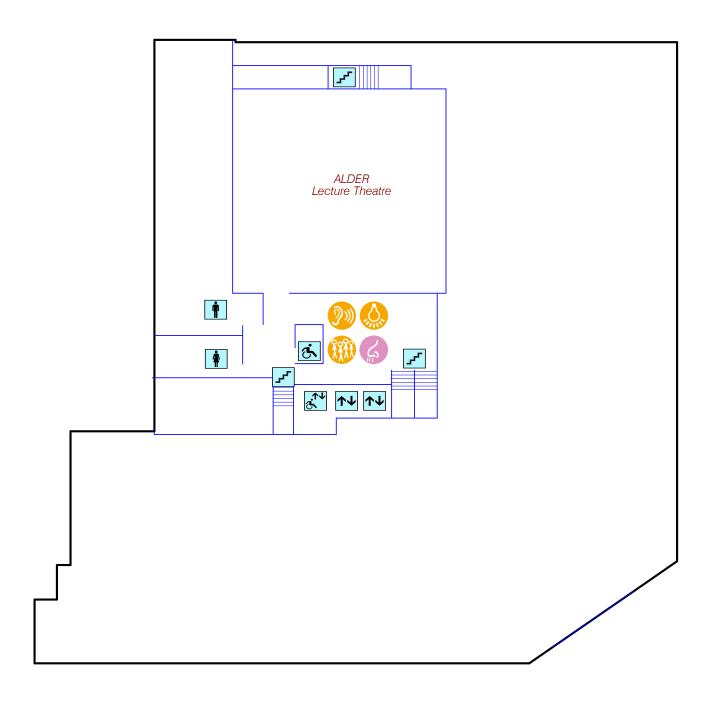


Good to know:

- Activity levels vary from day to day.
- It may be noisy and crowded during teaching or for events.
- The study room on the 3rd floor is quiet, not silent.
- Natural light is available on all floors to the front of the building.
- Overhead lights cannot be turned off.
- There are large, bright TV screens behind the reception desk and opposite the shop.
- Sounds and scents vary throughout; for example:
 - beeping alarms and lift noises;
 - natural, artificial and spot lighting;
 - smells from the café, shop and microwaves.



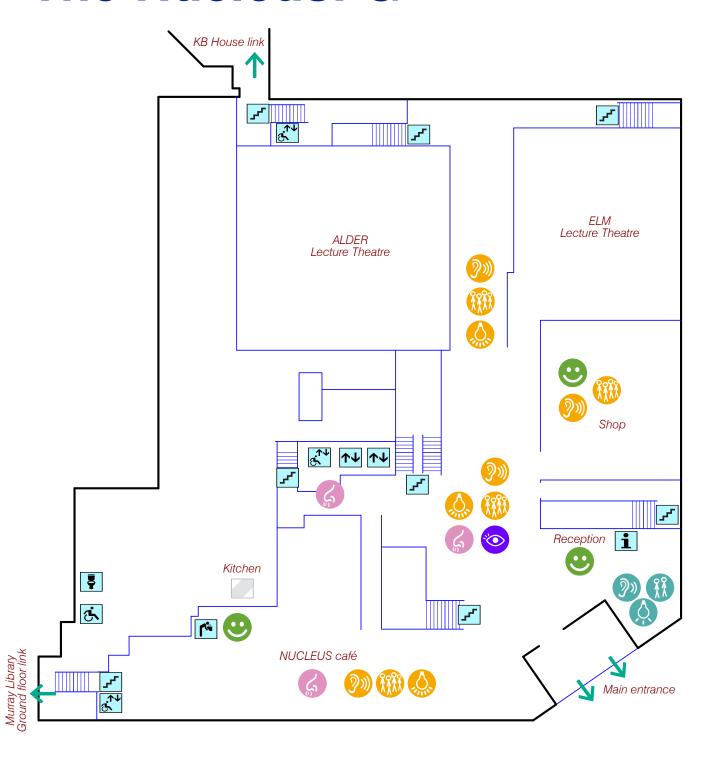
The Nucleus: LG

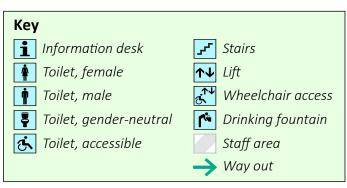


Key	
i Information desk	Stairs
Toilet, female	
Toilet, male	Wheelchair access
Toilet, gender-neutral	Drinking fountain
Toilet, accessible	Staff area
	→ Way out

	Low	Medium	High
Noise	? Often quiet	Some noise	(2))) Can be loud
People	Few people	Some people	Busy place
Lighting	Low	Medium lighting	Bright lighting
Other	Visual stimulation	Strong smell	Staff

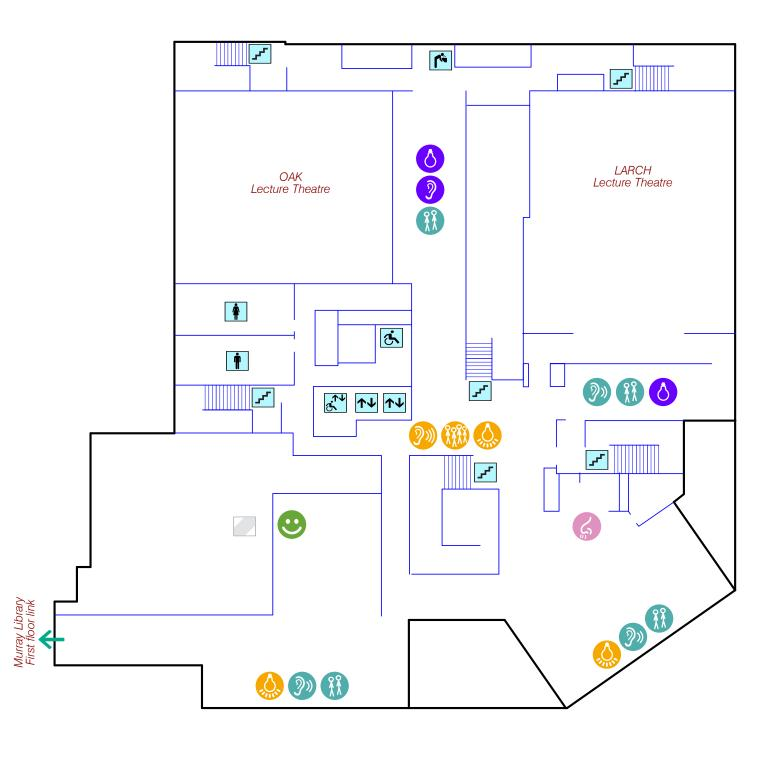
The Nucleus: G

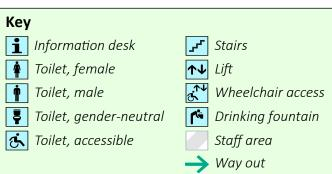




	Low	Medium	High
Noise	? Often quiet	Some noise	(2))) Can be loud
People	Few people	Some people	Busy place
Lighting	Low	Medium lighting	Bright lighting
Other	Visual stimulation	Strong smell	Staff

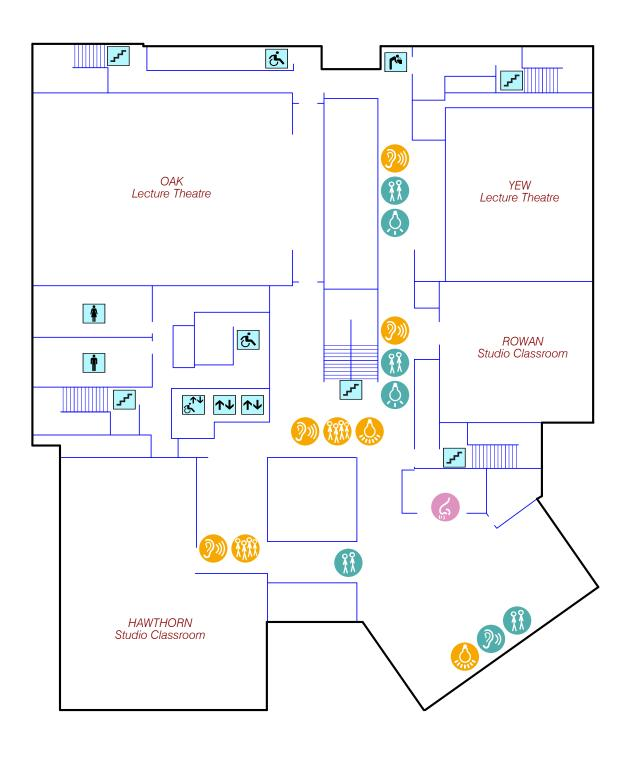
The Nucleus: 1

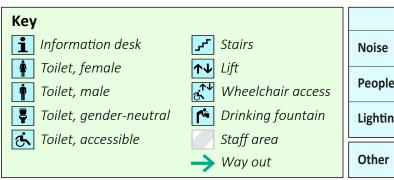




	Low	Medium	High
Noise	? Often quiet	Some noise	(2))) Can be loud
People	Few people	Some people	Busy place
Lighting	Low	Medium lighting	Bright lighting
Other	Visual stimulation	Strong smell	Staff

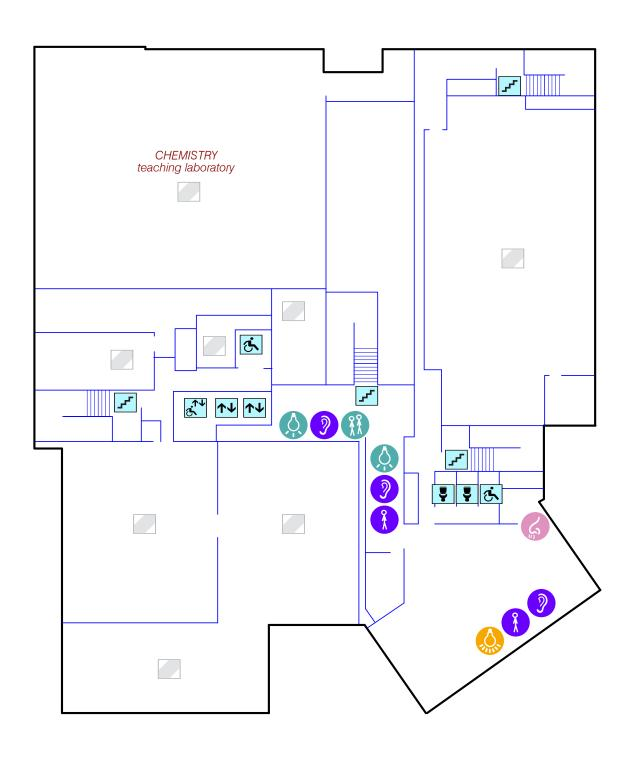
The Nucleus: 2

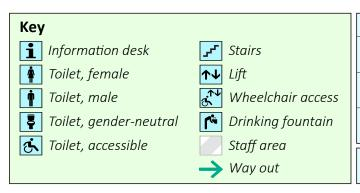




	Low	Medium	High
Noise	? Often quiet	Some noise	(2))) Can be loud
People	Few people	Some people	Busy place
Lighting	Low	Medium lighting	Bright lighting
Other	Visual stimulation	Strong smell	Staff

The Nucleus: 3





	Low	Medium	High
Noise	Often quiet	Some noise	(2))) Can be loud
People	Few people	Some people	Busy place
Lighting	Low	Medium lighting	Bright lighting
Other	Visual stimulation	Strong smell	Staff